## Great British Beach Clean for Schools

Ages 7-11



Every year we run the Great British Beach Clean, with thousands of people getting involved by heading to the beach to clear litter and record what they find. If you can't make it to the coast, no problem! That's where the Source to Sea Litter Quest comes in. All the data you collect on the beach, on your street or in a local park helps us campaign for change.

We've used data collected in previous years to make the case for the single-use carrier bag charges across the UK, and we're campaigning for a Deposit Return Scheme for all types of drinks containers.



## Why get involved

Taking part is simple – all you need to do is download the survey form, grab some gloves or litter pickers and head outside. The survey gives students a great opportunity to see the impact of litter in the environment first-hand.

It's also a great way to help your school or group reach its sustainability goals and takes advantage of outdoor spaces for learning. By improving their local environment, young people will develop a sense of social responsibility and awareness of how to take personal action.



## Sustainability Goals:







## Great British Beach Clean for Schools



This pack includes a week's worth of learning, with each day focusing on a different theme. You could complete the lesson plans in order or just pick activities that suit your needs.

- Day 1 Explore the problems caused by marine litter
- Day 2 Students will follow litter on a journey from land to sea
- Day 3 It's time to go outside and collect litter survey data
- Day 4 Analyse data you collected and compare this to the UK's results
- Day 5 Discover how you can take action to reduce litter in the environment



The activities link to learning in Geography, Science, Social Science, English, ICT, PSHCE and Maths. It's a great opportunity to run an innovative crosscurricular project across the week, building on knowledge and skills at each stage. This lesson pack will run through an activity suggestion for each day of the week.



## Included in this resource pack

- 5-day plan with lessons and activity ideas
- Marine Litter Fact File
- Beach clean survey form
- Source to Sea Fact File
- Source to Sea survey form
- Your school and the ocean worksheet
- Plastic ocean poster
- Waste Funnel activity
- Litter Timeline activity

## Sustainability Goals:







## Day 1 – What's the problem?

#### **Learning Objectives**

- To understand how litter in the ocean can harm wildlife
- To learn about how different materials degrade at different timescales

#### **Resources provided:**

- Marine Litter Fact File
- Marine Litter image reel
- Litter Timeline

#### You will need:

The following litter items and a double-sided copy of Litter Timeline: paper, cardboard, balloon, crisp packet, plastic carrier bag, drinks can, disposable nappy, plastic drinks bottle.

#### **Activities**

#### **Activity 1**

Encourage pupils to develop and share their own opinions around the topic of marine litter in the natural environment.

Then use the image reel and notes from the fact file to explore how litter affects marine animals.

## **Activity 2**

In an open space, lay out the Litter Timeline cards in order printed double-sided, with the litter items in a pile in front. As an example, discuss the properties of paper and encourage children to think about what they know about paper. Match paper to its degradation time. Emphasise that these are scientists' best predictions, as materials like plastic haven't been around long enough to truly know their degradation times. Invite one person at a time to choose an item and guess how long it is estimated to take to break down. Remind each person to use paper as a guide. Once each item has been matched to a length of time, turn over the timeline cards to reveal the answers.

Discuss the timeline. Was anyone surprised by the answers? Which items could be recycled or reused? Could any of the items be avoided and how? How could these items harm wildlife?

#### **Extension**

Develop and enhance reading skills by reading a story with an environmental message. A great book to read as a class is Tuamor the Turtle by Jo Earlam.

## Day 2 - From source to sea

#### **Learning Objectives**

 To develop map reading skills by studying how your location connects to the ocean

### Resources provided:

- Marine Litter Fact File
- Your school and the ocean worksheet
- Plastic Ocean poster

#### You will need:

- Computers
- Google Earth or other digital map

#### **Activities**

### **Activity 1**

Use maps of your local area to explore the environment around you, looking into how local factors could contribute to the amount of litter you might find on your survey. For example, local businesses and facilities that might sell single-use items.

## **Activity 2**

Explain that 80% of the litter that we find on beaches comes from inland. Discuss possible routes for litter from your local area to reach the ocean. Common sources are highlighted in the fact file.

## **Activity 3**

Find out how your local area is connected to the ocean. First use Google Earth to find your school or group building. From there, locate the nearest river and explore where this meets the sea. At each stage, fill in the Your school and the ocean worksheet. There are different worksheets depending on whether learners are completing the activity in pairs (recommended for older learners) or as a group activity (younger learners).

#### **Extension**

To investigate how plastic can travel once in the ocean, challenge students to find out about the North Pacific Garbage Patch. Start by reading through the information on the Plastic Ocean poster and identify key words. Students should then work in pairs to use Google SafeSearch to research the topic further. Students could perform a short (2 minute) Newsround-style report on the issue to inform others, or create a news article for your school's website.

## Day 3 – Litter in the environment

#### **Learning Objectives**

- To learn a basic survey technique to collect data and to evaluate the methodology
- To experience fieldwork and participate in a community activity

#### **Resources provided**

- · Beach clean survey form
- Beach clean advice
- · Source to Sea Fact File
- Source to Sea survey form
- · Litter ID guide

#### You will need:

- Gloves
- · Litter pickers or metal tongs
- Bin bags
- Clipboards

#### **Activities**

It's time to head out on a litter pick and survey your local area! Use our beach clean information if you're by the coast, or our Source to Sea information if you're inland.

#### **Beach clean**

Use our beach clean survey form to record litter and download our beach clean advice for guidance on how to run a beach clean and health and safety information. If you have any questions about leading a beach clean, please contact beachwatch@mcsuk.org.

#### Source to Sea

Head out to your local river, street, park or even school grounds. Collect litter and tally it up or tick it off on the Source to Sea survey form. This data can then be added to our national dataset via our website. Head to our Source to Sea page for risk assessments and other advice.

### **Alternative activity**

If you're unable to take your school or group out into the local area, you could discuss the litter items included on the survey forms and which ones learners have seen in the local area, or items they have in their homes that could end up as litter. Discussion could then centre around which items are 'new' types of litter (e.g. Covid-related items), how items end up as litter, and which items could be recycled or cut out completely. Older learners could debate whether single-use items should be banned.

## Day 3 - Continued

#### **Before your litter survey**

Choose the location for your litter pick and survey to suit the age and ability of your group. Work away from roads and with direct adult supervision.

- Equipment list:
  - Sturdy shoes
  - Gloves ideally thick gardening-style gloves. For the youngest groups this may be tricky, and it may be necessary for the children to spot the litter and an adult wearing gloves to pick it up
  - Litter pickers or metal tongs, which make good improvised pickers. Cover up any cuts and sanitise equipment after use.
  - Bin bags
  - Hand sanitiser
  - Waterproofs or sunscreen whichever is needed!
  - Check and update your risk assessment on the day, run through the safety guidelines and set clear expectations for behaviour. Have a rule regarding alerting an adult if anything sharp, dangerous or nasty is found.
- Use either the beach clean form or Source to Sea form to record the litter. Run through the survey forms before you start to ensure everyone knows how to record the litter data.

If you're heading out on a beach clean, ensure everyone understands the different categories and explain how this data is used. If you're running a Source to Sea clean, learners should use the fact file to understand why we're asking them to record these items and follow this up with a group discussion.

## **During your litter survey**

Activity 1 - Head out on your litter pick and record the items you find.

- Remind learners not to touch their faces when litter picking and use hand sanitiser often
- Put any sharp items in a separate bucket or container and not in your bin bag whilst litter picking
- Make sure you take photos and share them with us using #LitterQuest or #GreatBritishBeachClean

## After your litter survey

- Wash your hands with soap for at least 20 seconds as soon as possible
- · Clean your litter picking kit thoroughly
- Snap a photo of your survey form and share them on social media using #LitterQuest or #GreatBritishBeachClean

Activity 2 – Upload your Source to Sea data to our national database or your beach clean data via the beach clean pages of our website. Explain to your group that the data they collected will be analysed and used to inform our campaigns.

## Day 4 – Delve into data

## **Learning Objectives**

- · To analyse and manipulate data
- · To present data using IT

### **Resources provided:**

- Annual Beachwatch report
- Annual Source to Sea results
- 2019 GBBC national dataset

#### You will need:

Computers (optional)

#### **Activities**

### **Activity 1**

Using the litter data you collected, you could practice simple manipulation of numbers on a real-life dataset. Simple manipulation could include addition, subtraction, multiplication and division, fractions and percentages.

## **Activity 2**

Present your data using graphs, tables and charts. These could then be used as part of the Day 5 activities to share your work and raise awareness of the impacts of littering in your wider community.

## **Activity 3**

Compare your data to last year's data using our annual Beachwatch report or scrolling to our Source to Sea data.

#### **Extension**

For older learners we've created a dataset showing the top 10 litter items found on beaches in 2019 for each UK country.

You could use this dataset to explore and compare findings across the UK. You could then produce charts and graphs to show variation across the UK.

## Day 5 - Taking action

### **Learning Objectives**

- To work in small groups to solve problems and share ideas
- To generate a community-focused campaign to raise awareness and promote environmentally responsible behaviour

#### **Resources provided**

- Waste Funnel
- 7 Rs worksheet
- Marine Litter Fact File

#### You will need:

Poster paper or computers

#### **Activities**

#### **Activity 1**

Encourage learners to identify ways we can stop litter reaching the sea. Use the Waste Funnel diagram to look at the 7 Rs and emphasise we need to do more than Reduce, Reuse and Recycle. Use information in the fact file to help explain the order of importance in the pyramid. Students should then cut out and match up the 7 Rs terms with their definitions. It's important to emphasise that waste can become litter unintentionally and reducing the amount of waste we produce is key.

## **Activity 2**

Split learners into small groups and challenge them to come up with ideas for a campaign to raise awareness of litter in the local area.

Learners should use knowledge gained throughout the week to shape their campaign, thinking about why litter in the environment is bad, the different local litter sources there might be and how it can travel to the sea. Learners should use their litter pick results or the datasets to help shape their campaign. Encourage learners to think of ideas for raising awareness *and* reducing litter in their local community.

Each group should present their campaign ideas and vote on one to take forward, or decide on a way to best combine everyone's ideas. As a group, decide how you will work on the campaign and how your whole school or group could help to implement it in the community.

#### **Extension**

Explore and develop creative writing skills using the learners' knowledge of marine litter to create a short story or poem.

## Great British Beach Clean for Schools



After the week's activities, take time to reflect on what students have learnt by asking the following reflective questions:

- Why is it important that we all reduce the amount of plastic being produced?
- How does collecting data help make a positive change?
- Thinking about the waste hierarchy, what is the most impactful change you could personally make?
- Are there any changes you are going to make to your life to reduce your impact on the environment?



## Follow up

For more activity ideas and lesson plans, have a look at our Marine Litter series. Challenge your learners to reduce their single-use plastic use with our Plastic Challenge resources.

Check out our Artivism lesson which looks at various artists using their work to raise awareness and be inspired to create your own artivism piece.



## Keep in touch

If you have any questions about the activity suggestions or resources provided, please don't hesitate to contact the learning team.

We'd love to see photos of your learners out and about collecting litter – you can share these with us on social media or using the email address below.

Please also share examples of your work and celebrate the amazing work of your learns using #LitterQuest or #GreatBritishBeachClean.

#### Contact details

Learning Team: education@mcsuk.org

Twitter: @mcsuk Facebook: mcsuk Instagram: @mcs\_uk





It is estimated that 11 million tonnes of plastic ends up in the sea worldwide each year (1), and that 80% of litter found in the sea is from inland sources. (2)

Sources on land can include intentional and accidental littering, items flushed down toilets, sinks and drains, windblown litter from bins and landfills, and litter carried by rainwater into drains, rivers and eventually the sea. Litter is also a problem at sea, with sources like fishing, sailing, speed boats, commercial ships and container spills causing litter pollution.







Litter in the ocean takes longer to degrade than litter on land, but will eventually start to break up due to wave action, currents, saltwater and sunlight. Degradation time varies greatly from 1–450 years depending on the properties of the litter.

Microplastics are a serious environmental issue. They are plastics that have broken up into pieces less than 5mm, as well as pieces that enter the environment this size like microfibres or plastic nurdles, which are the small plastic pellets used in the production of plastic products.







Litter items can cause harm to all sorts of marine life, from tiny plankton to whales.

Animals can become entangled in litter, causing injury, reduced mobility and even death. Ingestion of litter, particularly plastic, is very problematic for marine life who are unable to digest it. Large amounts of plastic ingestion can lead to starvation, as there is no room left for food. One study found 100% of turtles to have plastic in their stomach. (3) In some areas, the extreme amount of plastic on the sea floor can suffocate the animals and plants living there.

#### Invasive species

Ocean currents can move plastics around the world. Small animals and plants can hitch a ride on the surface of plastic and travel with the currents, introducing non-native species to new areas. The introduction of non-native species could cause harm to the ecosystem.

#### Plastic chemicals

Several chemicals used in the production of plastic materials are carcinogenic. Toxic contaminants can also accumulate on the surface of plastic materials that have broken up and been underwater for a long time. When marine animals ingest plastic accidentally, these toxic contaminants enter their digestive systems and could build up in the food web over time.



Gannet carrying fishing rope. Credit: JHS Archer-Thomson



Microplastic pieces amongst seaweed. Credit: Natasha Fwins





Litter surveys are not only important for clearing rubbish, but also for gathering data on the types of litter polluting our environment. Beachwatch is our national beach clean and survey initiative, and has been running for nearly 30 years. Our brilliant volunteers head out to beaches across the UK to clean and survey our coastline, collecting and recording the rubbish they find in a 100m stretch of beach. This litter data helps inform our campaigns and lobby government, and has led to influential changes like the UK-wide carrier bag charge, microbead bans and changes to wet wipe packaging.

We also use the data to determine the sources of litter. For example, if a significant amount of sewage-related debris (SRD) is found in an area, we work with local sewage treatment companies to try to improve treatment plants, and with communities to raise awareness of what should and shouldn't be flushed down the toilet.



We all need to do our bit to reduce litter in the environment. By rethinking how we shop and what we use in our daily lives, we can all make a difference. Refusing unnecessary plastic and other materials, reducing the amount of products we consume, and repairing rather than replacing are all important actions we can take. Through education, we can help raise awareness, encourage positive consumer behaviour, and campaign for change from businesses and the government.









## Recycling

Even if we reduce the number of items we use, we will still need to throw some away. This is where efficient recycling is key. Download a guide from your local council to help students understand what can be recycled at home and at school. Many items can be recycled, but if your local council has limited recycling options check out Terracycle's website for local drop off points.

Plastics can only be recycled at best 2–3 times before they lose their strength, so we still need to move away from plastics to materials that can be recycled time and time again. We need to change how products are recycled, and how we incentivise best practice to ensure materials and resources are valued. This can include redesigning products or calling for economic incentives like Deposit Return Schemes (DRS), where a small deposit is paid when people buy a single-use drinks container and is refunded when they return it to a store or dedicated recycling point.



## Circular Economy

We currently have an economy which is linear, which means we make, use and dispose of products using up finite resources. It's estimated that only 9% of all plastic ever made has been recycled, (4) so we know that recycling alone isn't the solution. Instead we need to move towards a circular economy, where products are designed to be used time and again, repairable, or re-designed into new products. The whole life cycle of the product has been considered so very little ends up in landfill.



Litter collected at a beach clean. Credit: Natasha Ewins



Single-use plastic straws. Credit: Natasha Ewins



Beach name:	VOIG	nteer survey	Date: _	MARI CONS —/—/ VATI	ER
Your name & email:				volunteers in group: SOCIE	ĬŸ
Keep a running tally as you collect \htt	• Add up vour	tally and enter your final total • Please ent	er actual	values only – 'lots', 'many', 'bags full', '100s' can't b	e used
1 Plastic / polystyrene	tally total		lly total		total
4/6 pack yokes		Fish boxes - foamed polystyrene		Oil containers / drums: 0-50cm	
Bag ends		Fish boxes - plastic		Oil containers / drums: 50cm+	
Bagged dog faeces		Fishing line (angling)		Oyster nets / mussel bags (inc. plastic stoppers)	
Bags (e.g. shopping)		, , , , , , , , , , , , , , , , , , , ,		Oyster trays (round from oyster cultures)	
Bags: Mesh (e.g. vegetable)		Fishing net & net pieces: 0-50cm		Packaging / plastic sheeting (industrial)	
Bags: Small (e.g. freezer / vegetable)				Packets: Crisp / sweet / lolly (inc sticks) / sandwich	
Biobeads		Fishing net & net pieces: 50cm+			
Biofilm support media		Floats / Buoys			
Bottles / containers / drums: Other		Foam / sponge / insulation		Pens & pen lids	
Bottles / containers: cleaner		Foamed polystyrene fragments: 0-2.5cm		Plastic fragments: 0 - 2.5cm	
Bottles / containers: drinks				•	
		Foamed polystyrene fragments: 2.5-50cm		Plastic fragments: 2.5 - 50cm	
				Plastic fragments: > 50cm	
Bottles / containers: toiletries / cosmetics		Foamed polystyrene fragments: > 50cm		Sheeting from mussel culture (Tahitians)	
Buckets		Food containers (inc fast food) - foamed polystyren	e	Shoes / sandals	
Caps / lids				Shotgun cartridges	
		Food containers (inc fast food) - plastic		Strapping bands	
Car parts		***************************************		String & cord (diameter < 1cm) not from dolly ropes or	
Cigarette lighters / tobacco pouches		Gloves (e.g. washing up)		unidentified	
Cigarette stubs		Gloves (industrial/professional)		String / cord / rope: thickness 1cm+	
		Hard hats		String & filaments exclusively from dolly ropes	
Combs / hair brushes / sunglasses		Injection gun cartridge (e.g. sealant)			
Crates		Jerry cans		Tangled dolly rope	
Cups - foamed polystyrene		Light / glow sticks (tubes with fluid)		Tangled nets/cord/rope/string without dolly rope or	
Cups - plastic		Lobster & fish tags		mixed with dolly rope	
Cutlery / trays / straws		Lobster / crab pots & tops		Toys / party poppers / fireworks / dummies	
Fertiliser / animal feed bags		Nurdles		Other (please specify)	
Fibreglass		Octopus pots			
2 Rubber	tally total	6 Metal ta	lly total	9 Sanitary tally	total
Balloons (inc string, valves, ribbons)		Aerosol / spray cans		Condoms	
Boots		Appliances		Cotton bud sticks - cardboard	
Tyres & engine belts		BBQs (disposable)		Cotton bud sticks - plastic	
Tyres used as fenders		Cans (drink)			
Other (please specify)		Cans (food)		Tampons & applicators	
3 Cloth	tally total	Caps / lids		Toilet fresheners	
Clothing / shoes / towels	tany total	Fishing weights / hooks / lures		Towels / panty liners / backing strips	
Clotning / snoes / towels Furnishings		Foil wrappers		Wet wipes	
Sacking		Lobster / crab pots & tops			
Shoes (leather)		Oil drums			
		Paint tins		Other (please specify)	
Other (please specify)		Scrap		10 Medical tally	total
4 Paper / cardboard	tally total	Wire / mesh / barbed wire		the state of the s	
· · upo. / our aroour u	tuny total	Other O Come ()		Containers / tubes (inc. pill packets)	

Other (please specify)

4 Paper / cardboard tally total

Bags
Cardboard
Cartons (purepak e.g. milk)
Cartons (tetrapak e.g. juice)
Cigarette packets
Cups
Newspapers / magazines
Other (please specify)

5 Wood (machined)	tally	total
Corks		
Crab / lobster pots & tops		
Crates		
Fish boxes		
Lolly sticks / chip forks		
Paint brushes		
Pallets		
Other 0-50cm (please specify)		
Other 50cm+ (please specify)		

Cans (food)	
Caps / lids	
Fishing weights / hooks / lures	
Foil wrappers	
Lobster / crab pots & tops	
Oil drums	
Paint tins	
Scrap	
Wire / mesh / barbed wire	
Other 0-50cm (please specify)	
Other 50cm+ (please specify)	
	ally total
	ally total
<b>7 Glass</b> to	ally total
<b>7 Glass</b> to Bottles	ally total
7 Glass to Bottles Jars (inc fragments of jars)	ally total
7 Glass Bottles Jars (inc fragments of jars) Light bulbs / tubes Other (please specify)	ally total
7 Glass to Bottles Jars (inc fragments of jars) Light bulbs / tubes Other (please specify)	
7 Glass Bottles Jars (inc fragments of jars) Light bulbs / tubes Other (please specify) 8 Pottery / ceramics	

Other (please specify)

Total weight of bags collected:

Thanks so much for running a beach clean and litter survey. Your data helps us campaign for change and turn the tide on pollution.

Total number of bags collected:

tally total

Tell us about your clean **#beachwatch** and tag us...

Single use face mask - plastic

Single use gloves - plastic

Syringes & needles

11 Pollutants

Paraffin / wax pieces: 0-1cm

Paraffin / wax pieces: 1-10cm Paraffin / wax pieces: 10cm+

Other (please specify)

Other (please specify)

#beachwatch and tag us...
f mcsuk mcsuk mcs\_uk

ncsuk.org

**©** 01989 567 807

beachwatch@mcsuk.org

O Marine Conservation Society, Overross House,

Ross Park, Ross-on-Wye, Herefordshire, HR9 7US

## Plastic/polystyrene

All items on this side of the sheet are identified as plastic or polystyrene



#### 4/6 pack yokes

Four or six-pack rings/ yokes are connected and hold together multi-packs of drinks cans



#### **Bag ends**

The part that remains after tearing-off singleuse carrier bags in supermarkets



#### **Biobeads**

Tiny plastic pellets used in filtration process in wastewater treatment plants. Usually wrinkled, knobbly or ridged



#### Biofilm support media

The plastic material upon which micoorganisms grow, typically used in waste water treatment



#### Caps/lids

Plastic caps and lids from bottles/containers, used to seal drinks. Includes plastic to which they are tethered



#### **Cigarette stubs**

The remaining part of a cigarette, commonly made from synthetic plastic cellulose



#### Combs/hair brushes/ sunglasses

Plastic items used for untangling hair, as well as plastic glasses



Cutlery/trays/straws

Single-use plastic knives, forks, take-away trays and staws



## Fishboxes (polystyrene)

Used for packaging fish or other seafood. There's also a place on your form for wooden and plastic



## **Fishing line (angling)**Colourful, thin and wiry

nylon thread, sometimes attached to a bait hook, used for catching fish



## Fishing net/net pieces: 0-50cm

Plastic twine, cord, or something similar, used typically for catching fish



## Fishing net/net pieces: 50cm+

Plastic twine, cord, or something similar, used typically for catching fish



## Foamed polystyrene fragments

Unidentifiable polystyrene items. Use the ruler at the bottom of the form to record the size



## Food container - foamed polystyrene

Containers storing food, such as fast food containers, lunchboxes, etc



#### Food container - plastic

Plastic containers used for carrying or storing food, such as fast-food containers, Tupperware, lunchboxes, etc



## Injection gun cartridge (e.g. sealant)

Cartridge made of plastic for devices used to inject grease, silicone, or other fluids. Includes their nozzles



#### Jerry cans

Containers with a handle used for storing or transporting liquids, typically petrol or water



#### Lobster & fish tags

Used to mark fish and shellfish such as lobsters, often with a serial number



## Lobster/crab pots & traps

Used to catch crustaceans.

Most feature a net
covering and a coneshaped entrance tunnel



#### Nurdles

Small, colourful plastic pellets, about the size of a lentil - 'virgin' plastic from which nearly all plastic goods are formed



#### Octopus pot

Pots made of plastic or PVC tubing, weighted with concrete, and typically having a volume of 4 litres



## Oyster nets/mussel bags

Plastic net sack for growing (underwater) shellfish. These bags can have different sizes and shapes



#### **Oyster trays**

Tray made of square mesh for growing oysters. Somtimes stacked, with or without feet, doors, v-braces and hooks



## Packaging/plastic sheeting

Large plastic packaging or sheeting used for the protection/covering/ wrapping of cargo objects



#### Packets: crisp/sweet/ lolly (incl. sticks)/ sandwich

Plastic food packets and wrappers in various styles and shapes



## Plastic fragments (range of sizes)

Unidentifiable plastic items. Use the ruler at the bottom of the form to record the size



## Sheeting from mussel culture (Tahitians)

Plastic sheeting which is cut on one side into strips. Used to protect mussel farms from animals



#### Shoes/sandals

Various types of footwear such as shoes and sandals made of plastic



#### **Shotgun Cartridges**

These consist of a plastic tube mounted on a brass base and can come in a range of colours



#### Strapping bands

Used for fastening any type of package. Usually made of quite hard plastic. Comes in a range of colours



#### String & cord (diameter <lcm)

Threads made of plastic twisted together into a length. Not to be confused with fishing net pieces.



#### Tangled dolly rope

Tangles of blue, black or orange rope that are used to protect bottom trawling nets against wear and tear



## Tangled nets/cord/rope/string

Tangled pieces of plastic open-meshed material made of twine, cord etc. Typically used for fishing



## Toys/party poppers/fireworks/dummies

Any plastic object that children play with, as well as toys used on the beach

## Rubber



Tyres used as fenders Rubber tyres used as boat or dock bumpers will often be pierced with rope or metal chains

## Glass



Glass (other) Fragments of glass items that cannot be identified should go in other and be recorded as 'pieces'

## Medical



Containers/tubes (inc. pill packages) Any packaging of pharmaceutical solids and liquids e.g. pain killer packets or blister packs

## Cloth



Clothing/shoes/towels Any type of clothes, garments and headwear made of natural or artificial materials



**Furnishings** Fabric used for furniture, fittings, and other decorative house accessories such as curtains



Sackina Sacks and other packaging items that are made of a strong, coarse fabric

## Metal



Caps/lids Metallic caps and lids from bottles and containers, including the pull tabs from cans



Fishing weights/ hooks/lines Weights increase sink rate of lures/hooks. Lures are metal hooks with bright mounts



Lobster/crab pots & tops Wire or metal and netting with opening for lobster or crab entry into tunnel

## Sanitary



A thin rubber sheath. Within this category also any packaging should also be recorded



**Cotton bud sticks** (plastic or cardboard) Short stick with parallel notches at each end where cotton wool would have been attached



applicators Tampons and plastic applicators that have been incorrectly flushed down the toilet



**Toilet fresheners** Attached inside toilet bowls to keep it smelling fresh. Usually made of plastic



Towels/panty liners/ backing strips Can be found on beaches when being incorrectly flushed down the toilet



Wet wipes Disposable synthetic cloth, often found on beaches when incorrectly flushed down the toilet

## Paper/ cardboard



#### Cartons (Purepak e.g. milk)

Containers made of carton with a plasticlining used for food products. Check for logo



#### Cartons (Tetrapak e.g. juice)

Similar container made of paperboard with a plastic-lining used for food products. Check for logo

## **Pottery** ceramics



**Construction material** (e.g. tiles)

Ceramic materials used in construction, such as bricks, roof tiles, floor tiles, and cement



Octopus pots

Pots made of pottery, weighted with concrete, and typically having a volume of 4 litres. Used to trap octopus

## Nood



#### Crab/lobster pots and tops

Stationary wooden traps used to catch crustaceans such as lobsters and crabs Usually covered in a net



#### **Fishboxes**

Boxes used for packaging fish or other seafood. There's seperate options for plastic and polystyrene



Lolly stick/chip fork

Includes sticks from icecreams, small wooden forks from fast food suppliers (chip forks), chopsticks and toothpicks

#### We know some items are hard to categorise - here is a photo guide to some common tricky items and where to put them on your form



Disposable vape Plastic - other



**Dental floss** stick Sanitary other



Receipts Paper - other



**Tissues** Paper - other



Hair bands & bobbles Cloth clothing



Goggles, arm bands. snorkels Plastic - tovs



**Balls & sports** equipment Plastic - toys



**Metal nails** Metal - other (0-50cm)



Dog poo bags (empty) Plastic - bags (small)



**Nitrous oxide** Metal - other (0-50cm)

## Why your help matters

We know that litter from towns, parks and even the remotest country lanes often make their way into our ocean. **Every item dropped in the street has the potential to pollute our seas** by travelling down rivers and streams, being washed down drains or by being blown onto our beaches.

As part of our litter cleans, we collect data to track rubbish back to its source – our survey results are then used to find solutions to ocean pollution, and to campaign for measures to bring positive change.

We've used data collected in previous years to make the case for carrier bag charges across the UK, and are campaigning for Deposit Return Schemes for all types of drinks containers.

## **Great British Beach Clean**

## 15th - 24th September 2023

Take part in Source to Sea Litter Quest as part of the Great British Beach Clean. This September, there's something for everyone, everywhere. No matter where you live across the UK, you can help keep our seas clean.



## The Litter Quest items

This year we've chosen 14 items to find out more about. By taking part in inland cleans, we can work together to keep our seas safe and healthy – for us all to enjoy.

## What we're looking for - Food & drink containers

 Plastic drink bottles - 9 billion drink containers are wasted each year by not being recycled, with many ending up in the ocean.



 Loose plastic cases/lids - In the UK there is currently no legislation for lids to be tethered to bottles. We believe this small change could help reduce litter.



 Plastic drink cups – An estimated 500 billion plastic cups are used each year around the world. They make their way from land sources into our ocean and harm marine life.



4. Glass bottles - Glass can easily be recycled back into glass. In the environment it can get broken and become pieces which can harm us and wildlife.



5. Metal drink can - Scotland will introduce a deposit return scheme in 2025 on glass, metal and plastic (PET) bottles - we want all UK governments to continue taking urgent action and bring in their own schemes.





- 6. Polystyrene fast food container –
  Polystyrene is a type of plastic. These containers break up into small pieces which are easily carried by the wind.
  Polystyrene can float at the surface and be eaten by marine wildlife.
- Polystyrene cups Polystyrene is very difficult to recycle and we want to see it banned across the UK.



8. Paper cups - It is estimated that the UK uses over 7 million disposable coffee cups every day. Lots of paper cups have an inner plastic lining and can be difficult to recycle.



In 2022, we found an average of 14 drinks-related litter items for every 100m of beach, and all these items were also found on 97% of inland cleans.

We want to see **Deposit Return Schemes** (DRS) introduced across the UK. A DRS works by charging consumers a small deposit on drinks-related items when they buy them. Customers then receive their money back when they return them for recycling, essentially giving these common litter items a value.

Scotland was due to introduce a DRS in 2024, but this has now been delayed and we hope to see compatible deposit return schemes implemented across the UK by 2025.



## What we're looking for - Plastic bags

 Single-use plastic bags – Since carrier bag charges were introduced, there has been an over 50% drop in the amount we find on our beaches.



10. Plastic bags for life – Bags for life are made from thicker plastic and are designed to be used multiple times. However, we think some are still being disposed of, and could find their way into the sea.



Since charges were introduced across the UK, we've seen an over 50% drop in single-use plastic carrier bags on our beaches. We want to know if this drop can also be seen inland. Although there's been a charge on single-use plastic carrier bags for at least 5 years (Wales introduced it in 2011, Northern Ireland 2013, Scotland in 2014, England in 2015), 'bags for life' have been encouraged as a reusable alternative. But we suspect that these may still be used as a single-use item, and so still harming our environment.

## What we're looking for - Wet wipes

11. Wet wipes – Wet wipes are often found on beaches after being flushed down the toilet and finding their way to our ocean through drains. But they're also used and found around towns and cities.



In 2022, we found wet wipes on 61% of beach cleans and 44% of inland cleans. By tracking them back through the sewage system and their journey from our streets and parks, we can help put a stop to pollution.



## What we're looking for - Personal Protective Equipment (PPE)

12. Single-use face masks - We didn't see many people wearing these in everyday life before the pandemic, but now it's common place. Since the pandemic began there has been an increase in the amount of PPE found in our public spaces.



13. Single-use plastic gloves - Like face masks, we rarely saw these being used outside of medical settings and specialist jobs until 2020, when lots of people started wearing them.



PPE was really important during the pandemic, but unfortunately it wasn't always disposed of properly. In 2020, PPE was found on almost 70% of inland cleans. Thankfully, this has reduced to 27% in 2022 as PPE guidance has eased.

## What we're looking for - Balloons

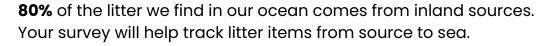
14. Balloons – In 2022, balloons were found on 29% of inland clean and 50% of beach cleans. Let us know how many you find.



Even balloons marketed as 'biodegradable' can last up to 4 years in the marine environment. Marine animals can ingest balloons or get tangled in balloon ribbons, restricting their movement and ability to eat. To reduce this threat, we want to get outdoor balloon and sky lantern releases stopped. Over 80 local authorities in the UK have banned balloon or sky releases on their land.



## Source to Sea Litter Quest






About your survey	About your group
Where did you clean?	How many people are in your group?
Town River Countryside Playground Park Office grounds Street School grounds	Is your group taking part as a:  School group?  Youth group?
First half of your postcode:	What is the age range of those taking part?
How many bags of litter did you fill?	Are you taking part as part of an organisation?
Weight of litter (kg):	What is the weirdest thing you found?

Try to recycle the litter you collect if you can, but always keep yourself safe!

## What to do - Spot the litter, write down what you found, then pick it up. You can use a tally to keep track as you go along.

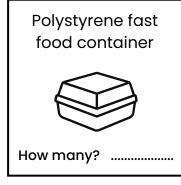


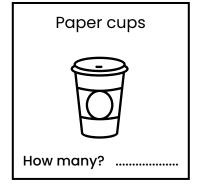


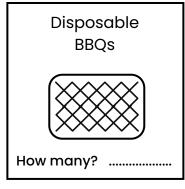


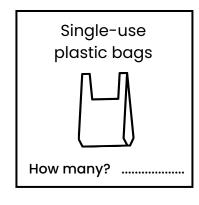


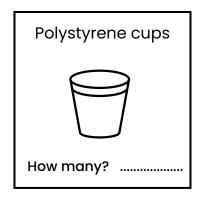





















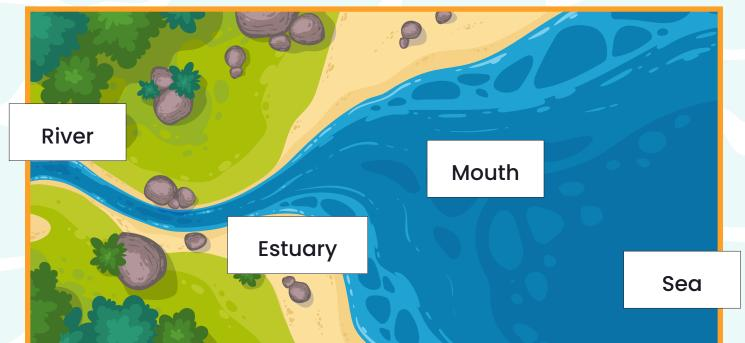




# Your school and the ocean

Name:	

Dur school's name is:
The coordinates for our school are:
The village or town our school is in is called:
Our nearest river is called:
iver is:
What is the name of he estuary?
What is the name of he nearest town to he estuary?
ne estadi y:
How far is your school to the mouth of the estuary?
What is the name of
he sea in this area?
What is the section of ocean
nearest to you called:





# Your school and the ocean

Name:	

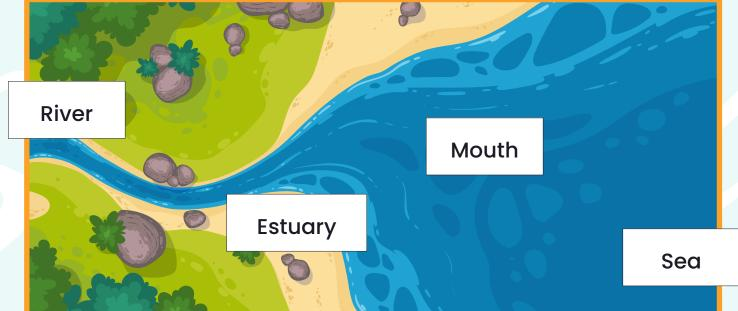
Our	school's name	is:
	coordinates for school are:	
		on google earth by typing in your school name in the find the coordinates in the bottom right hand corner.
	village or town ool is in is called	
Our call	nearest river is ed:	
	Zoom out to find t	the nearest river to your school
	Did you know?	
		a river enters a lake, larger river, or the ocean is called its bing to follow your river on its journey to the sea.
<b>Y</b>		on google earth type in the name of your nearest river. find out where the mouth of the river is.
	mouth of the r is:	

You're getting closer to the sea! The river mouth may lead you to the sea or it might flow into another river. If it leads you to another river you will need to search again for the mouth of the second river until you reach the sea.

When the mouth of the river meets the sea, this is called an estuary.
What is the name of the estuary?
What is the name of the nearest town to
the estuary?
Use the measurement tool on google earth
How far is your school to the mouth of the estuary:
Zoom out to find the name of the sea closest to your school. The sea is the are of the ocean closet to and surrounding land.
What is the name of the sea in this area?
Zoom out even more to find the name of the ocean closet to you.

Did you know?

What is the section of ocean nearest to you called:



On the map mark roughly where your school is and where your nearest river meets the sea.



## **Plastic Ocean**

Our ocean has no boundaries, and when it comes to rubbish in the sea, that means it's everyone's problem.

## All caught up

Gyres are large rotating currents in our ocean where water spirals around. It's where much of the litter that is floating in the sea collects. The five main gyres across the globe collect man-made debris, especially plastic objects.







Never drop litter, reduce the amount of plastic you use and recycle more.







## Rethink

Always question the choices you make. Could you do things differently in your life so that you use less resources and create less waste?

## Refuse

Identify single-use items that you can refuse, like straws and water bottles. Keep looking for new items to refuse.

## Reduce

Cut down on the things you buy and the energy you use. By using less, we can cut down the amount of waste sent to landfill and stop it from becoming litter.

## Repair

When something breaks see if it can be repaired and used again instead of buying a new one. This stops the old item becoming waste and means energy and resources don't need to be used to make a new one. Win, win.

## Reuse

Can the product be used again for another purpose? By reusing what you already have or finding a new use for it, like using a tin can as a pencil pot, you stop the item becoming waste. It also means you don't have to buy something new.

## Recycle

By recycling products whenever possible something new can be made from the materials and you stop them going to landfill.

## Rot

If you can't repair, reuse or recycle the item, use a bin. Depending on where you live, this may then be sent to landfill or incinerated. Plastic, remember, will never rot away.



# Paper



# Months/years



## Cardboard



# 2-5 years



## Balloon





### Crisp packet





# Plastic Carrier bag





### Drinks can





## Disposable nappy





## Plastic drinks bottle





#### Glass



#### Forever?